

RESEARCH TEAM

DAILY TECHNICAL REPORT

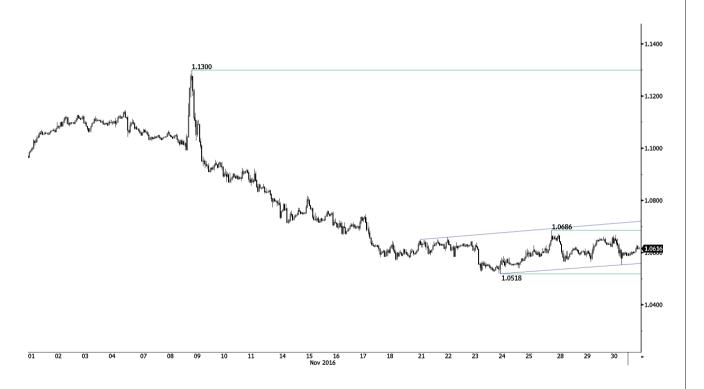
01 December 2016



01 December 2016

EUR / USD





Riding short-term uptrend channel.

- EUR/USD's buying pressures increase. Hourly resistance is given at 1.0686 (29/11/2016 high). Support can be found at 1.0518 (17/11/2016 high). Expected to show renewed bearish pressures.
- In the longer term, the death cross indicates a further bearish bias despite the pair has increased since last December. Key resistance holds at 1.1714 (24/08/2015 high). Strong support given at 1.0458 (16/03/2015 low) is on target.



01 December 2016

GBP / USD





Buying pressures looks stronger.

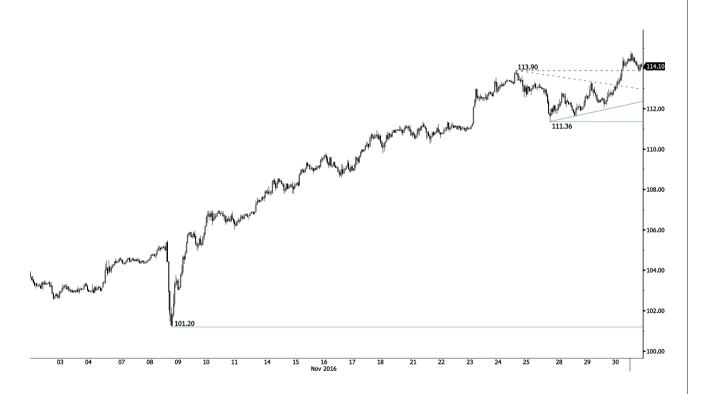
- GBP/USD is gaining momentum, even though the momentum is not enough yet resistance at 1.2674 (11/11/2016 high). Hourly support is given at 1.2302 (18/11/2016 low). Buying pressures don't seem sufficient.
- The long-term technical pattern is even more negative since the Brexit vote has paved the way for further decline. Long-term support given at 1.0520 (01/03/85) represents a decent target. Long-term resistance is given at 1.5018 (24/06/2015) and would indicate a long-term reversal in the negative trend. Yet, it is very unlikely at the moment.



01 December 2016

USD / JPY





Bullish breakout.

- USD/JPY's bullish momentum is definitely on. Resistance at 113.90 (25/11/2016 high) has been broken. The pair has bounced back on stronger resistance given at 114.87 (16/02/2016 high). Hourly support is given around 111.36 (28/11/2016 low). Stronger support lies at 108.56 (17/11/2016 low). Expected to see another upside move
- We favor a long-term bearish bias. Support is now given at 96.57 (10/08/2013 low). A gradual rise towards the major resistance at 135.15 (01/02/2002 high) seems absolutely unlikely. Expected to decline further support at 93.79 (13/06/2013 low).



01 December 2016

USD / CHF





Short-term bullish.

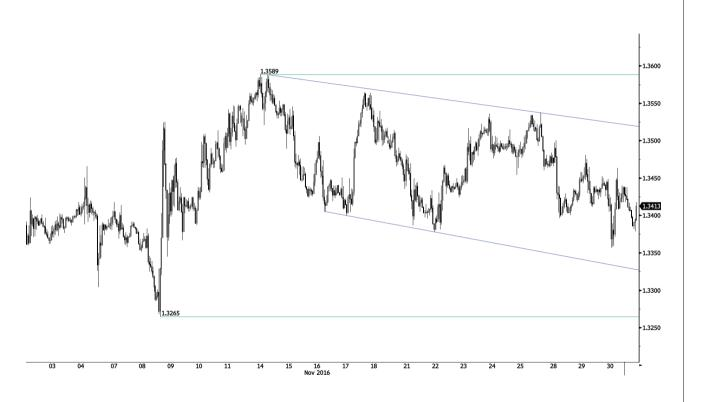
- USD/CHF remains in an uptrend channel. The technical structure bullish. Key support is given at the parity. Hourly resistance at 1.0192 (24/11/2016 high) has been broken. Expected to see further monitoring of the resistance area around 1.0200.
- In the long-term, the pair is still trading in range since 2011 despite some turmoil when the SNB unpegged the CHF. Key support can be found 0.8986 (30/01/2015 low). The technical structure favours nonetheless a long term bullish bias since the unpeg in January 2015.



01 December 2016

USD / CAD





Riding lower within downtrend channel.

- USD/CAD is bouncing on and off within the short-term downtrend channel. Closest resistance lies at 1.3589 (14/11/2016 high). Expected to see continued bearish pressures towards support implied by lower bound of the downtrend channel.
- In the longer term, there is a golden cross with the 50 dma crossing the 200 dma indicating further upside pressures. Strong resistance is given at 1.4690 (22/01/2016 high). Long-term support can be found at 1.2461 (16/03/2015 low).



01 December 2016

AUD / USD





Weakening.

- AUD/USD is still experiencing some weakness. Hourly support is given at 0.7311 (21/07/2016 low) whiles stronger support can be found at 0.7145 (24/05/2016 low). Expected to see further weakness as buying pressures seem to fade around 0.7500.
- In the long-term, we are waiting for further signs that the current downtrend is ending. Key supports stand at 0.6009 (31/10/2008 low). A break of the key resistance at 0.8295 (15/01/2015 high) is needed to invalidate our long-term bearish view.



01 December 2016

EUR / CHF





Lack of follow-through.

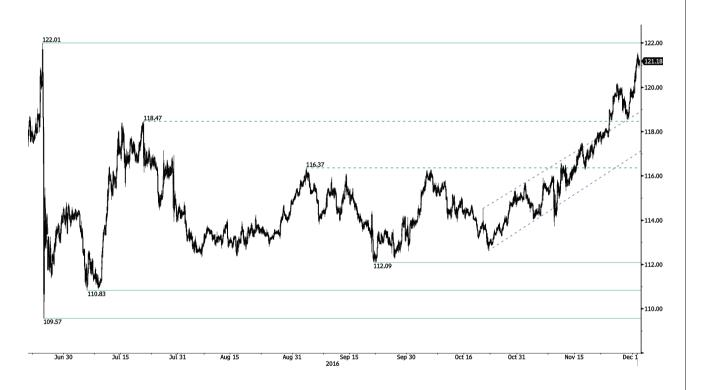
- EUR/CHF is trading higher. The pair has broken 1.0800 before bouncing sharply lower. Selling pressures are definitely important around 1.0800. Strong support is given at 1.0686 (18//11/2016 low).
- In the longer term, the technical structure remains positive. Resistance can be found at 1.1200 (04/02/2015 high). Yet, the ECB's QE programme is likely to cause persistent selling pressures on the euro, which should weigh on EUR/CHF. Supports can be found at 1.0184 (28/01/2015 low) and 1.0082 (27/01/2015 low).



01 December 2016

EUR / JPY





Strong buying pressures.

- EUR/JPY's bullish momentum is clearly on. The road is wide-open for further increase. Hourly support lies at 118.56 (intraday low). Expected to go further higher but larger downside moves may happen (profit taking).
- In the longer term, the technical structure validates a medium-term succession of lower highs and lower lows. As a result, the resistance at 149.78 (08/12/2014 high) has likely marked the end of the rise that started in July 2012. The road is now wide open towards strong support at 94.12 (24/07/2012 low).



01 December 2016

EUR / GBP





Continued decline.

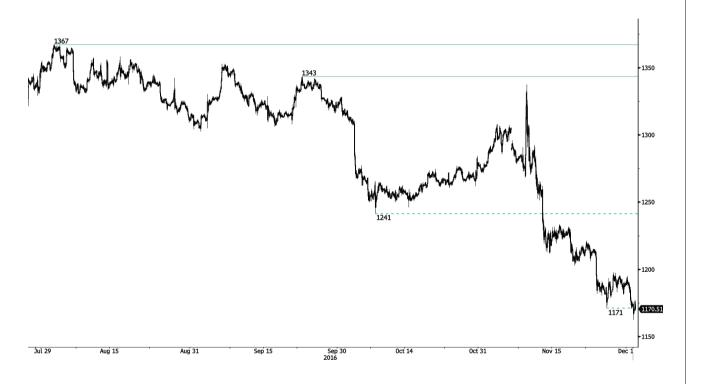
- EUR/GBP is riding short-term downtrend channel. Hourly support can be found at 0.8450 (01/12/2016 low). Expected to ride further lower towards 0.8400.
- In the long-term, the pair has largely recovered from recent lows in 2015. The technical structure suggests a growing upside momentum. The pair is trading far above from its 200 DMA. Strong resistance can be found at 0.9500 psychological level.



01 December 2016

GOLD (in USD)





Wide-open for further decline.

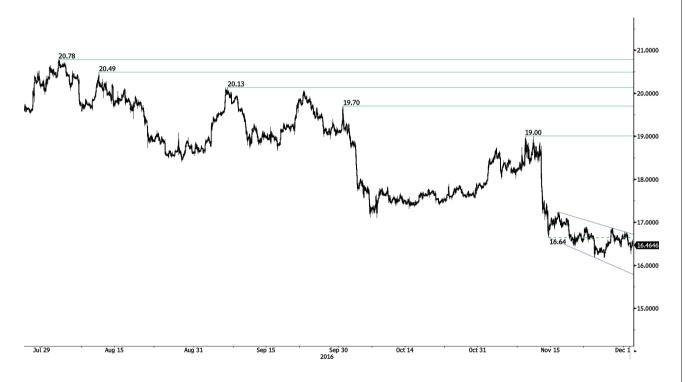
- Gold remains weak. Strong support found at 1199 (30/05/2016 low) is now a new resistance. The technical structure indicates that the road is wide-open for further weakness. Indeed, further downsides may be expected as there is no close support.
- In the long-term, the technical structure suggests that there is a growing upside momentum. A break of 1392 (17/03/2014) is necessary ton confirm it, A major support can be found at 1045 (05/02/2010 low).



01 December 2016

SILVER (in USD)





Pushing lower.

- Silver is trading mixed. Bearish pressures are still important. The technical structure suggests further weakness towards key support at 15.82 (01/06/2016). Selling pressures are important within resistance area between 16.50 and 17.00.
- In the long-term, the death cross indicates that further downsides are very likely. Resistance is located at 25.11 (28/08/2013 high). Strong support can be found at 11.75 (20/04/2009).



01 December 2016

Crude Oil (in USD)





Surging.

- Crude oil has increased sharply amid the OPEC meeting. Strong resistance lies at 51.93 (19/10/2016 high). Expected to further consolidate.
- In the long-term, crude oil has recovered after its sharp decline last year. However, we consider that further weakness are very likely. Strong support lies at 24.82 (13/11/2002) while can now be found at resistance at 51.93 (19/10/2015 high). Targeting 35 dollars.



01 December 2016

DISCLAIMER

While every effort has been made to ensure that the data quoted and used for the research behind this document is reliable, there is no guarantee that it is correct, and Swissquote Bank and its subsidiaries can accept no liability whatsoever in respect of any errors or omissions, or regarding the accuracy, completeness or reliability of the information contained herein. This document does not constitute a recommendation to sell and/or buy any financial products and is not to be considered as a solicitation and/or an offer to enter into any transaction. This document is a piece of economic research and is not intended to constitute investment advice, nor to solicit dealing in securities or in any other kind of investments.

Although every investment involves some degree of risk, the risk of loss trading off-exchange forex contracts can be substantial. Therefore if you are considering trading in this market, you should be aware of the risks associated with this product so you can make an informed decision prior to investing. The material presented here is not to be construed as trading advice or strategy. Swissquote Bank makes a strong effort to use reliable, expansive information, but we make no representation that it is accurate or complete. In addition, we have no obligation to notify you when opinions or data in this material change. Any prices stated in this report are for information purposes only and do not represent valuations for individual securities or other instruments.

This report is for distribution only under such circumstances as may be permitted by applicable law. Nothing in this report constitutes a representation that any investment strategy or recommendation contained herein is suitable or appropriate to a recipient's individual circumstances or otherwise constitutes a personal recommendation. It is published solely for information purposes, it does not constitute an advertisement and is not to be construed as a solicitation or an offer to buy or sell any securities or related financial instruments in any jurisdiction. No representation or warranty, either express or implied, is provided in relation to the accuracy, completeness or reliability of the information contained herein, except with respect to information concerning Swissquote Bank, its subsidiaries and affiliates, nor is it intended to be a complete statement or summary of the securities, markets or developments referred to in the report. Swissquote Bank does not undertake that investors will obtain profits, nor will it share with investors any investment profits nor accept any liability for any investment losses. Investments involve risks and investors should exercise prudence in making their investment decisions. The report should not be regarded by recipients as a substitute for the exercise of their own judgment. Any opinions expressed in this report are for information purpose only and are subject to change without notice and may differ or be contrary to opinions expressed by other business areas or groups of Swissquote Bank as a result of using different assumptions and criteria. Swissquote Bank shall not be bound or liable for any transaction, result, gain or loss, based on this report, in whole or in part.

Research will initiate, update and cease coverage solely at the discretion of Swissquote Bank Strategy Desk. The analysis contained herein is based on numerous assumptions. Different assumptions could result in materially different results. The analyst(s) responsible for the preparation of this report may interact with trading desk personnel, sales personnel and other constituencies for the purpose of gathering, synthesizing and interpreting market information. Swissquote Bank is under no obligation to update or keep current the information contained herein and not liable for any result, gain or loss, based on this information, in whole or in part.

Swissquote Bank specifically prohibits the redistribution of this material in whole or in part without the written permission of Swissquote Bank and Swissquote Bank accepts no liability whatsoever for the actions of third parties in this respect. © Swissquote Bank 2014. All rights reserved.