

RESEARCH TEAM

DAILY TECHNICAL REPORT

1 April 2015





1 April 2015

For more direct Trade Ideas go to: www.swissquote.com/fx/news/sqore

	DIRECTION	TIMEFRAME	STRATEGY / POSITION	ENTRY LEVELS	OBJECTIVE / COMMENTS	STOP	ENTERED
EUR / USD	\Rightarrow	S-TERM			Await fresh signal.		
GBP / USD	•	S-TERM			Await fresh signal.		
USD / JPY	\Rightarrow	S-TERM			Await fresh signal.		
USD / CHF	()	S-TERM			Await fresh signal.		
USD / CAD	1	M-TERM			Await fresh signal.		
AUD / USD	•	S-TERM			Await fresh signal.		
GBP / JPY	\Rightarrow	S-TERM			Await fresh signal.		
EUR / JPY	(a)	S-TERM			Await fresh signal.		
EUR / GBP	1	S-TERM			Await fresh signal.		
EUR / CHF	0	S-TERM			Await fresh signal.		
GOLD (in USD)	•	M-TERM			Await fresh signal.		
SILVER (in USD)	()	S-TERM			Await fresh signal.		

Please note: None of the strategies below represent trading advice or trading recommendations of any kind. Please refer to our full disclaimer.



EUR / USD





For more direct Trade Ideas go to: www.swissquote.com/fx/news/sgore

The support at 1.0768 has been broken.

- EUR/USD has broken the support at 1.0768 (see also the 50% retracement), confirming increasing selling pressures. Another hourly support lies at 1.0613. An hourly resistance can be found at 1.0949, while a key resistance area stands between 1.1043 and 1.1114 (see also the declining trendline).
- In the longer term, the symmetrical triangle favours further weakness towards parity. As a result, any strength is likely to be temporary in nature. Strong resistances stand at 1.1114 (05/03/2015 low) and 1.1534 (03/02/2015 high). Key supports can be found at 1.0504 (21/03/2003 low) and 1.0000 (psychological support).

Luc Luyet, CIIA | Senior Market Analyst e-mail: luc.luyet@swissquote.ch



GBP / USD





For more direct Trade Ideas go to: www.swissquote.com/fx/news/sgore

Moving slowly lower.

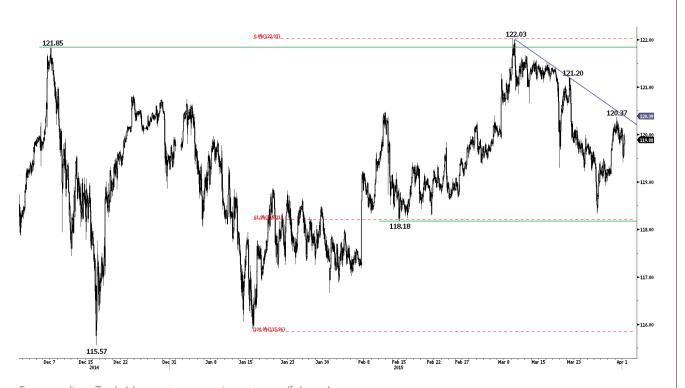
- GBP/USD has weakened after the successful test of the resistance at 1.4990. A further shortterm decline towards the support at 1.4635 is favoured. An hourly support now lies at 1.4753, whereas an hourly resistance stands at 1.4922.
- In the longer-term, the break of the strong support at 1.4814 opens the way for further medium-term weakness towards the strong support at 1.4231 (20/05/2010 low). Another strong support stands at 1.3503 (23/01/2009 low). A key resistance can be found at 1.5552 (26/02/2015 high).

Luc Luyet, CIIA | Senior Market Analyst e-mail: luc.luyet@swissquote.ch



USD / JPY





For more direct Trade Ideas go to: www.swissquote.com/fx/news/sgore

Fading near the resistance implied by its declining trendline.

- USD/JPY has shown some signs of weakness near the resistance implied by the declining trendline. An hourly resistance now stands at 120.37. Hourly supports can be found at 119.42 (intraday low) and 118.93 (27/03/2015 low). Another resistance lies at 121.20.
- A long-term bullish bias is favoured as long as the strong support at 115.57 (16/12/2014 low) holds. A gradual rise towards the major resistance at 124.14 (22/06/2007 high) is favoured. A key support can be found at 118.18 (16/02/2015 low), whereas a key resistance stands at 121.85 (see also the long-term declining channel).

Luc Luyet, CIIA | Senior Market Analyst e-mail: luc.luyet@swissquote.ch



USD / CHF





Monitor the resistance at 0.9812.

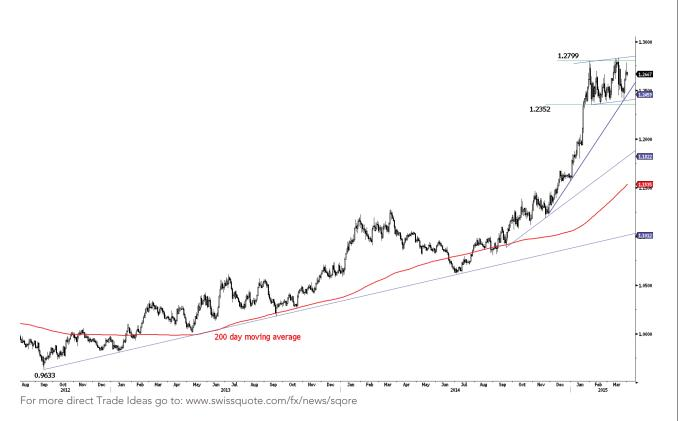
- USD/CHF needs to break the resistance at 0.9812 (see also the 50% retracement) to signal a significant improvement in the short-term buying interest. Hourly supports can be found at 0.9656 (31/03/2015 low) and 0.9558 (27/03/2015 low). Another resistance stands at 0.9984.
- In the longer-term, the bullish momentum in USD/CHF has resumed after the decline linked to the removal of the EUR/CHF floor. A test of the strong resistance at 1.0240 is likely. A key support can be found at 0.9450 (26/02/2015 low, see also the 200-day moving average).

Luc Luyet, CIIA | Senior Market Analyst e-mail: luc.luyet@swissquote.ch



USD / CAD





Fading near its recent highs.

- USD/CAD made a large daily upper shadow near the key resistance area between 1.2799 and 1.2835 (18/03/2015 high) yesterday, suggesting a pickup in short-term selling pressures. An hourly support lies at 1.2596 (30/03/2015 low).
- In the longer term, the technical structure looks like a rounding bottom whose maximum upside potential is given by the strong resistance at 1.3065 (09/03/2009 high). The current upwards consolidation suggests a medium-term persistent buying interest. A key support stands at 1.2352 (03/02/2015 low).

Luc Luyet, CIIA | Senior Market Analyst e-mail: luc.luyet@swissquote.ch



AUD / USD





Challenging its recent lows.

- AUD/USD is close to the support area between 0.7591 (18/03/2015 low) and 0.7561 (11/03/2015 low). Hourly resistances for a bounce are given by 0.7665 and the declining trendline (around 0.7767).
- In the long-term, there is no sign to suggest the end of the current downtrend. Key supports stand at 0.7451 (18/05/2009 low) and 0.7000 (psychological threshold). A break of the key resistance at 0.8295 (15/01/2015 high) is needed to invalidate our long-term bearish view.

Luc Luyet, CIIA | Senior Market Analyst e-mail: luc.luyet@swissquote.ch



GBP / JPY





For more direct Trade Ideas go to: www.swissquote.com/fx/news/sgore

Trying to bounce.

- GBP/JPY is trying to bounce near the strong support at 175.51. Hourly resistances can be found at 178.38 (25/03/2015 high) and 180.17 (09/02/2015 low). An hourly support now lies at 176.50.
- In the long-term, the lower high made on February 2015 suggests a weakening uptrend. Monitor the strong support at 175.51 (03/02/2015 low). A major support area can be found between 169.51 (11/04/2014 low) and 167.78 (18/03/2014 low). A resistance lies at 185.03 (26/02/2015 high).

Luc Luyet, CIIA | Senior Market Analyst e-mail: luc.luyet@swissquote.ch



EUR / JPY





For more direct Trade Ideas go to: www.swissquote.com/fx/news/sgore

Drifting lower.

- EUR/JPY continues to weaken after the successful test of its key resistance at 131.87. A break of the hourly resistance at 130.42 is needed to invalidate the current short-term bearish bias. An hourly support lies at 128.09, while a more significant support stands at 126.91.
- In the longer term, the break of the support at 130.15 validates a medium-term succession of lower highs and lower lows. As a result, the resistance at 149.78 (08/12/2014 high) has likely marked the end of the rise that started in July 2012. Key supports stand at 124.97 (13/06/2013 low) and 118.73 (25/02/2013 low). A key resistance can be found at 136.70 (11/02/2015 high).

Luc Luyet, CIIA | Senior Market Analyst e-mail: luc.luyet@swissquote.ch



EUR / GBP





Monitor the support at 0.7228.

- EUR/GBP has weakened near the resistance implied by its declining trendline. However, a further rise towards the resistance at 0.7459 remains likely as long as the support at 0.7228 (see also the 38.2% retracement) holds. Hourly resistances stand at 0.7342 (27/03/2015 high) and 0.7385 (26/03/2015 high).
- In the long-term, prices are in an underlying downtrend. However, the potential successful test of the key support at 0.7089 (03/12/2007 low) and the general oversold conditions suggest a limited medium-term downside potential. A key resistance lies at 0.7592 (03/02/2015 high).

Luc Luyet, CIIA | Senior Market Analyst e-mail: luc.luyet@swissquote.ch



EUR / CHF





Monitor the support at 1.0414.

- EUR/CHF is moving sideways near the support at 1.0414. However, the succession of lower highs since mid-February remains intact, favouring a short-term bearish bias. Hourly resistances stand at 1.0547 (25/03/2015 high) and 1.0603.
- The EUR/CHF is digesting its 15 January sharp decline. A key resistance stands at 1.1002 (02/09/2011 low). The ECB's QE programme is likely to cause persistent selling pressures on EUR/CHF, which should weigh on EUR/CHF. A key support can be found at 1.0357 (30/01/2015 low).

Luc Luyet, CIIA | Senior Market Analyst

e-mail: luc.luyet@swissquote.ch



GOLD (in USD)





Drifting lower.

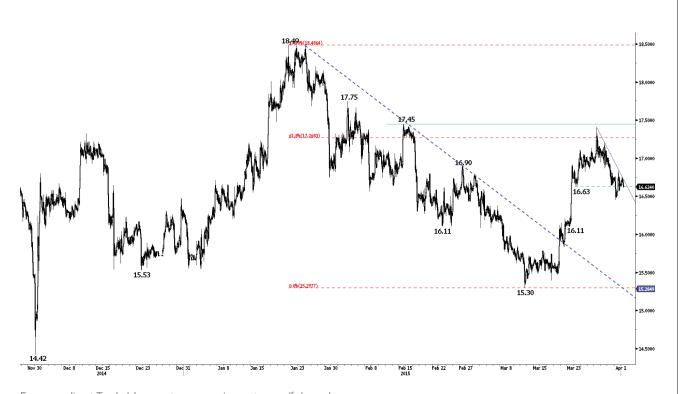
- Gold has weakened after the successful test of its key resistance at 1223. Prices are trying to bounce near the hourly support at 1179 (23/03/2015 low). An hourly resistance can be found at 1203 (intraday high). Another support lies at 1160 (19/03/2015 low), while a key support area stands between 1143 and 1132.
- In the long-term, the underlying downtrend (see declining channel) continues to favour a bearish bias. The key support at 1132 (07/11/2014 low) has held thus far. A major support can be found at 1045 (05/02/2010 low).

Luc Luyet, CIIA | Senior Market Analyst e-mail: luc.luyet@swissquote.ch



SILVER (in USD)





For more direct Trade Ideas go to: www.swissquote.com/fx/news/sgore

The support at 16.63 has been broken.

- Silver has broken the hourly support at 16.63, indicating a fading bullish momentum. Another hourly support can be found at 16.11. An hourly resistance now lies at 16.84 (31/03/2015 high), while a key resistance stands at 17.45.
- In the long-term, the break of the major support area between 18.64 (30/05/2014 low) and 18.22 (28/06/2013 low) confirms an underlying downtrend. However, the strong support at 14.66 (05/02/2010 low) has held thus far and prices have then consolidated. A key resistance stands at 18.89 (16/09/2014 high).

Luc Luyet, CIIA | Senior Market Analyst e-mail: luc.luyet@swissquote.ch





1 April 2015

DISCLAIMER

While every effort has been made to ensure that the data quoted and used for the research behind this document is reliable, there is no quarantee that it is correct, and Swissquote Bank and its subsidiaries can accept no liability whatsoever in respect of any errors or omissions, or regarding the accuracy, completeness or reliability of the information contained herein. This document does not constitute a recommendation to sell and/or buy any financial products and is not to be considered as a solicitation and/or an offer to enter into any transaction. This document is a piece of economic research and is not intended to constitute investment advice, nor to solicit dealing in securities or in any other kind of investments.

Although every investment involves some degree of risk, the risk of loss trading off-exchange forex contracts can be substantial. Therefore if you are considering trading in this market, you should be aware of the risks associated with this product so you can make an informed decision prior to investing. The material presented here is not to be construed as trading advice or strategy. Swissquote Bank makes a strong effort to use reliable, expansive information, but we make no representation that it is accurate or complete. In addition, we have no obligation to notify you when opinions or data in this material change. Any prices stated in this report are for information purposes only and do not represent valuations for individual securities or other instruments.

This report is for distribution only under such circumstances as may be permitted by applicable law. Nothing in this report constitutes a representation that any investment strategy or recommendation contained herein is suitable or appropriate to a recipient's individual circumstances or otherwise constitutes a personal recommendation. It is published solely for information purposes, it does not constitute an advertisement and is not to be construed as a solicitation or an offer to buy or sell any securities or related financial instruments in any jurisdiction. No representation or warranty, either express or implied, is provided in relation to the accuracy, completeness or reliability of the information contained herein, except with respect to information concerning Swissquote Bank, its subsidiaries and affiliates, nor is it intended to be a complete statement or summary of the securities, markets or developments referred to in the report. Swissquote Bank does not undertake that investors will obtain profits, nor will it share with investors any investment profits nor accept any liability for any investment losses. Investments involve risks and investors should exercise prudence in making their investment decisions. The report should not be regarded by recipients as a substitute for the exercise of their own judgment. Any opinions expressed in this report are for information purpose only and are subject to change without notice and may differ or be contrary to opinions expressed by other business areas or groups of Swissquote Bank as a result of using different assumptions and criteria. Swissquote Bank shall not be bound or liable for any transaction, result, gain or loss, based on this report, in whole or in part.

Research will initiate, update and cease coverage solely at the discretion of Swissquote Bank Strategy Desk. The analysis contained herein is based on numerous assumptions. Different assumptions could result in materially different results. The analyst(s) responsible for the preparation of this report may interact with trading desk personnel, sales personnel and other constituencies for the purpose of gathering, synthesizing and interpreting market information. Swissquote Bank is under no obligation to update or keep current the information contained herein and not liable for any result, gain or loss, based on this information, in whole or in part.

Swissquote Bank specifically prohibits the redistribution of this material in whole or in part without the written permission of Swissquote Bank and Swissquote Bank accepts no liability whatsoever for the actions of third parties in this respect. © Swissquote Bank 2014. All rights reserved.